208-600 V

Diesel

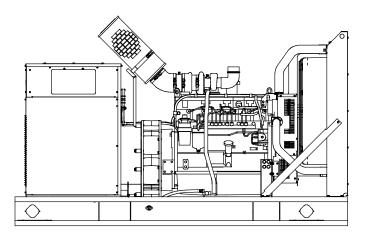


Tier 3 EPA-Certified for Stationary Emergency Applications

Ratings Range

60 Hz

Standby: kW 280-300 **kVA** 350-375



Standard Features

- Kohler Co. provides one-source responsibility for the generating system and accessories.
- The generator set and its components are prototype-tested, factory-built, and production-tested.
- The 60 Hz generator set offers a UL 2200 listing.
- The generator set accepts rated load in one step.
- The 60 Hz emergency generator set meets NFPA 110, Level 1, when equipped with the necessary accessories and installed per NFPA standards.
- A one-year limited warranty covers all generator set systems and components. Two- and five-year extended limited warranties are also available.
- Alternator features:
 - The unique Fast-Response® II excitation system delivers excellent voltage response and short-circuit capability using a permanent magnet (PM)-excited alternator.
 - The brushless, rotating-field alternator has broadrange reconnectability.
- Other features:
 - Kohler designed controllers for one-source system integration and remote communication. See Controllers on page 3.
 - The low coolant level shutdown prevents overheating (standard on radiator models only).
 - Integral vibration isolation eliminates the need for under-unit vibration spring isolators.
 - An electronic, isochronous governor delivers precise frequency regulation.
- Mount up to three circuit breakers to allow circuit protection of selected priority loads.

Generator Set Ratings

				130°C Standby	
Alternator	Voltage	Ph	Hz	kW/kVA	Amps
4UA13	120/208	3	60	300/375	1041
	127/220	3	60	300/375	984
	120/240	3	60	300/375	902
	139/240	3	60	300/375	902
	220/380	3	60	280/350	532
	240/416	3	60	300/375	520
	277/480	3	60	300/375	451
	347/600	3	60	300/375	361

RATINGS: All three-phase units are rated at 0.8 power factor. Standby Ratings: The standby rating is applicable to varying loads for the duration of a power outage. There is no overload capability for this rating. Ratings are in accordance with ISO-8528-1 and ISO-3046-1. Obtain technical information bulletin (TIB-101) for ratings guidelines, complete ratings definitions, and site condition derates. The generator set manufacturer reserves the right to change the design or specifications without notice and without any obligation or liability whatsoever.

Alternator Specifications

Specifications		Alternator
Manufacturer		Kohler
Туре		4-Pole, Rotating-Field
Exciter type		Brushless, Permanent-Magnet
Leads: quantity, typ	e	12, Reconnectable
Voltage regulator		Solid State, Volts/Hz
Insulation:		NEMA MG1
Material		Class H
Temperature rise		130°C, Standby
Bearing: quantity, type		1, Sealed
Coupling		Flexible Disc
Amortisseur windings		Full
Voltage regulation, no-load to full-load		Controller Dependent
One-step load acceptance		100% of Rating
Unbalanced load capability		100% of Rated Standby Current
Peak motor starting 480 V	y kVA: 4UA13 (12 lead)	(35% dip for voltages below) 980 (60Hz)

- NEMA MG1, IEEE, and ANSI standards compliance for temperature rise and motor starting.
- Sustained short-circuit current of up to 300% of the rated current for up to 10 seconds.
- Sustained short-circuit current enabling downstream circuit breakers to trip without collapsing the alternator field.
- Self-ventilated and dripproof construction.
- Windings are vacuum-impregnated with epoxy varnish for dependability and long life.
- Superior voltage waveform from a two-thirds pitch stator and skewed rotor.
- Fast-Response[®] II brushless alternator with brushless exciter for excellent load response.

Application Data

Engine

Engine	
Engine Specifications	
Engine manufacturer	John Deere
Engine model	6090HFG86
Engine type	4-Cycle, Turbocharged, Charge Air-Cooled
Cylinder arrangement	6, Inline
Displacement, L (cu. in.)	9.0 (548)
Bore and stroke, mm (in.)	118.4 x 136 (4.65 x 5.35)
Compression ratio	16.0:1
Piston speed, m/min. (ft./min.)	457 (1500)
Main bearings: quantity, type	7, Replaceable Insert
Rated rpm	1800
Max. power at rated rpm, kWm (BHP)	345 (463)
Cylinder head material	Cast Iron
Crankshaft material	Forged Steel
Valve material	
Intake	Chromium-Silicon Steel
Exhaust	Stainless Steel
Governor: type, make/model	JDEC Electronic L14
Frequency regulation, no-load to full-load	Isochronous
Frequency regulation, steady state	±0.25%
Frequency	Fixed
Air cleaner type, all models	Dry

Exhaust

Exhaust System	
Exhaust manifold type	Dry
Exhaust flow at rated kW, m ³ /min. (cfm)	63.6 (2246)
Exhaust temperature at rated kW, dry exhaust, °C (°F)	497 (927)
Maximum allowable back pressure, kPa (in. Hg)	Min. 0 (0) Max. 7.5 (2.2)
Engine exhaust outlet size, mm (in.)	98 (3.86)

Engine Electrical

Engine Electrical System	
Battery charging alternator:	
Ground (negative/positive)	Negative
Volts (DC)	24
Ampere rating	45
Starter motor rated voltage (DC)	24
Battery, recommended cold cranking amps (CCA):	
Qty., CCA rating each	Two, 925
Battery voltage (DC)	12

Fuel

11 (0.44)
6 (0.25)
Electronic 3 (10)
240 (63.4)
20 (5.9)
Electronic
2 Microns @ 98% Efficiency
10 Microns
Yes
#2 Diesel

Lubrication

Lubricating System	
Туре	Full Pressure
Oil pan capacity, L (qt.) §	32.5 (34.4)
Oil pan capacity with filter, L (qt.) §	33.4 (35.3)
Oil filter: quantity, type §	1, Cartridge
Oil cooler	Water-Cooled
8 Kohler recommends the use of Kohler	Genuine oil and filters

Application Data

Cooling

Radiator System	
Ambient temperature, °C (°F)*	50 (122)
Engine jacket water capacity, L (gal.)	16 (4.25)
Radiator system capacity, including engine, L (gal.)	36 (9.5)
Engine jacket water flow, Lpm (gpm)	265 (70)
Heat rejected to cooling water at rated kW, dry exhaust, kW (Btu/min.)	114 (6489)
Heat rejected to air charge cooler at rated kW, dry exhaust, kW (Btu/min.)	99.1 (5641)
Water pump type	Centrifugal
Fan diameter, including blades, mm (in.)	863.6 (34.0)
Fan, kWm (HP)	9 (12.1)
Max. restriction of cooling air, intake and discharge side of radiator, kPa (in. H ₂ O)	0.125 (0.5)

* Enclosure with internal silencer reduces ambient temperature capability by 5°C (9°F).

Operation Requirements

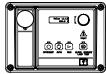
Air Requirements	
Radiator-cooled cooling air, m³/min. (scfm)†	396.4 (14000)
Combustion air, m ³ /min. (cfm)	26.5 (936)
Heat rejected to ambient air:	
Engine, kW (Btu/min.)	60.8 (3460)
Alternator, kW (Btu/min.)	23.9 (1360)

† Air density = 1.20 kg/m 3 (0.075 lbm/ft 3)

Fuel Consumption

Standby Rating
84.1 (22.2)
67.7 (17.9)
49.7 (13.1)
26.3 (7.0)

Controllers



APM402 Controller

Provides advanced control, system monitoring, and system diagnostics for optimum performance and compatibility.

- Digital display and menu control provide easy local data access
- Measurements are selectable in metric or English units
- Remote communication thru a PC via network or serial configuration
- Controller supports Modbus® protocol
- \bullet Integrated hybrid voltage regulator with $\pm 0.5\%$ regulation
- Built-in alternator thermal overload protection
- NFPA 110 Level 1 capability

Refer to G6-161 for additional controller features and accessories.



APM603 Controller

Provides advanced control, system monitoring, and system diagnostics for optimum performance and compatibility.

- 7-inch graphic display with touch screen and menu control provides easy local data access
- Measurements are selectable in metric or English units
- Paralleling capability to control up to 8 generators on an isolated bus with first-on logic, synchronizer, kW and kVAR load sharing, and protective relays

Note: Parallel with other APM603 controllers only

- Generator management to turn paralleled generators off and on as required by load demand
- Load management to connect and disconnect loads as required
- Controller supports Modbus® RTU, Modbus® TCP, SNMP and BACnet®
- Integrated voltage regulator with ±0.25% regulation
- Built-in alternator thermal overload protection
- UL-listed overcurrent protective device
- NFPA 110 Level 1 capability

Refer to G6-162 for additional controller features and accessories.



Decision-Maker® 6000 Paralleling Controller

Provides advanced control, system monitoring, and system diagnostics with remote monitoring capabilities for paralleling multiple generator sets

- Paralleling capability to control up to 8 generators on an isolated bus with first-on logic, synchronizer, kW and kVAR load sharing, and protective relays
- Note: Parallel with other Decision-Maker® 6000 controllers only
- Digital display and keypad provide easy local data access
- Measurements are selectable in metric or English units
- Remote communication thru a PC via network or modem configuration
- Controller supports Modbus® protocol
- Integrated voltage regulator with ±0.25% regulation
- Built-in alternator thermal overload protection
- NFPA 110 Level 1 capability

Refer to G6-107 for additional controller features and accessories.

Modbus® is a registered trademark of Schneider Electric.

BACnet® is a registered trademark of ASHRAE.



KOHLER CO., Kohler, Wisconsin 53044 USA Phone 920-457-4441, Fax 920-459-1646 For the nearest sales and service outlet in the US and Canada, phone 1-800-544-2444 KOHLERPower.com

Standard	l Features
----------	------------

- Alternator Protection
- Battery Rack and Cables
- Customer Connection (standard with Decision-Maker® 6000 controller only)
- Local Emergency Stop Switch
- Oil Drain Extension
- Operation and Installation Literature

Available Options

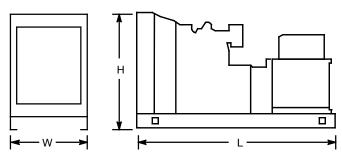
	Circuit Breakers
	Type Rating Magnetic Trip 980%
ij	Thermal Magnetic Trip 100%
	Electronic Trip (LI) Electronic Trip with Manual
_	Short Time (LSI) Electrically Operated (for paralleling)
	Electronic Trip with Ground Fault (LSIG)
	Circuit Breaker Mounting Generator Mounted
	Remote Mounted
_	Bus Bar (for remote mounted breakers)
	Enclosures for Remote Mounted Circuit Breakers NEMA 1
	NEMA 3R
_	Approvals and Listings
	California OSHPD Pre-Approval
_	CSA Certified
	IBC Seismic Certification
	UL 2200 Listing Hurricane Rated Enclosure
_	Enclosed Unit
П	Sound Enclosure and Subbase Fuel Tank Packages
ă	Weather Enclosure and Subbase Fuel Tank Packages
	Open Unit
	Exhaust Silencer, Critical (kit: PA-354809)
	Flexible Exhaust Connector, Stainless Steel
_	Fuel System
	Flexible Fuel Lines (Select rubber or stainless steel) Fuel Pressure Gauge
_	Controller
П	Common Failure Relay
_	(Decision-Maker® 6000 and APM603 controllers only)
	Dry Contact (isolated alarm) (Decision-Maker® 6000 controller only)
	Two Input/Five Output Module (APM402 controller only)
	Four Input/Fifteen Output Module (APM603 controller only)
	Remote Audiovisual Alarm Panel (Decision-Maker® 6000 controller only)
	Lockable Emergency Stop Switch
_	Remote Emergency Stop Switch Remote Serial Annunciator Panel
_	Run Relay (standard with APM603, optional with others)
	Manual Key Switch (APM603 controller only)
	Manual Speed Adjust (APM/02 controller only)

	Block Heater, 2500 W, 90-120 V, 1 Ph Block Heater, 2500 W, 190-208 V, 1 Ph Block Heater, 2500 W, 210-240 V, 1 Ph Block Heater, 2500 W, 380-480 V, 1 Ph Required for ambient temperatures below 0°C (32°F)
	Electrical System Generator Heater
	Battery Battery Charger, Equalize/Float Type Battery Heater
	Paralleling System Voltage Sensing
	Miscellaneous
ō	Air Cleaner, Heavy Duty Air Cleaner Restriction Indicator Crankcase Emissions Canister
	Crankcase Emissions Canister Engine Fluids Added
	Rated Power Factor Testing Rodent Guards
	Literature
<u> </u>	General Maintenance NFPA 110
	Overhaul Production
	Warranty
_	2-Year Basic Limited Warranty
	5-Year Basic Limited Warranty 5-Year Comprehensive Limited Warranty

Dimensions and Weights

Cooling System

Overall Size, L x W x H, max., mm (in.): 3100 x 1300 x 1689 (118.1 x 51.2 x 66.5) Weight (radiator model), wet, max., kg (lb.): 2449 (5400)



NOTE: This drawing is provided for reference only and should not be used for planning installation. Contact your local distributor for more detailed information.

DISTRIBUTED BY:	